# HEDWELD



Ladder and Stair Access Systems

### **RotorStep Ladders**

The Safe-Away<sup>®</sup> RotorSteps have been designed to provide a low maintenance, ergonomic and safe access for the operators and maintenance personnel of graders, scrapers or excavators in the heavy mining and earthmoving industries.

The RotorStep Ladders are electro-hydraulically controlled and rotate through an arc of 180° to the upright, 'parked' position to protect the ladders from physical damage when the equipment is in use.



Through innovation we provide improved safety and efficiency

www.hedweld.com

### Safety & Efficiency

The **Safe-Away® RotorStep Ladders** have been specifically designed to suit a wide range of equipment and provide:

- A retractable 62° ladder for access and egress while carrying tools and other items.
- Steps of regulation size.
- Fixed handrail system for three points of contact.
- A simple robust hydraulic actuator that rotates through an arc of 180° to the upright position to protect the ladders from physical damage when the equipment is in use.
- Interlock switch senses if door is closed before allowing ladder movement to prevent collision.
- Park brake interlock warns operator if park brake is released before ladder is fully raised (Note: not applicable with Momentary operation configuration).

### Innovation

The Safe-Away<sup>®</sup> 2009 Series Access Control System manages all ladder operations.

It provides:

- Simple downloading of day to day logged data to a USB.
- Sequential reports on all events with time and date stamps:
  - Raising and lowering,
  - Fault indications.
- Operational history data logs
- Diagnostics and error reporting accessed directly from the incab control digital display.

#### Access Control System Features

- Incab control panel with a digital touch pad display showing:
  - Access system status; UP, DOWN and IN MOTION.
  - Detailed fault indication with audible alarm and system event log.
  - 3,000 point event data log with download using a USB key connection to the side of the in cab control panel.
- View downloaded log files as summary and/or full log data in Microsoft<sup>®</sup> Excel using the supplied SAL to XLS file converter.



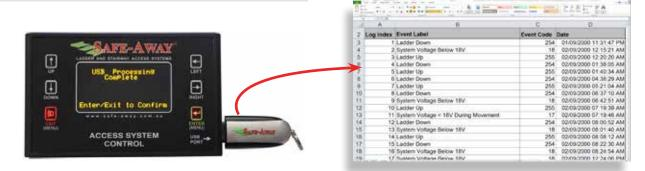
RotorStep M3 Ladder shown fitted to a Cat



The **Safe-Away® 2009 Series Power Pack** is driven by the Access Control System. The hydraulic Power Pack may be mounted vertically, at a convenient location of your choosing, on the vehicle.

It includes:

- Harnesses and Leads.
- Battery Circuit Breaker Kit.
- A Reservoir Heater ensuring the viscosity of the oil is maintained to raise and lower the ladder in cold climates.



## Designed to suit your fleet

There are 6 models of **Safe-Away® RotorStep Ladders** designed to suit OEM vehicles.

Each of these RotorStep models may be varied to accommodate your requirements for specific mount points, platform handrails, infills, platforms, site/OEM colors, and Power Pack locations.

RotorSteps		
Model	Compatible with:	Features & Benefits
RotorStep M3	Cat 18M3 Graders Cat 16M3 Graders	Top landing on M3 Models. Safer direct access to cabin.
RotorStep G	Cat 16G Graders Cat 16H Graders	The compact mount ensures visibility to the point of the blade. Will not obstruct an operators vision when in the raised position.
RotorStep GM	Cat16M Graders	
RotorStep GK	Komatsu GD825 Graders	
RotorStep L	Excavators and Trucks   320C 320D   320E 385B   385C PC300   PC1000 ZX350   934 974	Unique design keeps the ladder off the tracks. Compact mount plates to ensure visibility. Operates with the cab door fully open or close. Will not obstruct an operators vision when in the raised position.
RotorStep S	Cat Scrapers 631D 631E 631G 637D 637E 637G 651B 651E 657B 657E 657G	A rotating platform section provides a walkway between the cab and the ladder. It sits in an upright position when the scraper is operational. A robust mount minimises damage to ladder when positioned on the scaper front corners. Operates with the cab door fully open or closed. Will not obstruct an operators vision when in the raised position.

RotorStep G Ladder shown fitted to a Cat 16G Grader



RotorStep GM Ladder shown fitted to a 16M Grader



RotorStep L Ladder shown fitted to a Hitachi EX350 excavator

### **Optional extras**

#### 1. Additional Raise and Lower Control Panel Kit

A remotely mounted control panel designed to enable the raise and lower operation from outside of the vehicle's cab, or at a position accessible from ground level. Encased in a protective aluminium case.

#### 2. Boarding Light and Audible Alarm Kit

The boarding light and audible alarm are activated by pressing the up or down directional switch. The light will stay on for an adjustable/preset period.

#### 3. Inhibit Kit

A relay with connecting harness for customer only installation of machine inhibit functions independent of the standard Safe-Away<sup>®</sup> in-built ladder safety functions.

#### 4. Momentary Operation

Safe-Away® Access Systems can be supplied with momentary operation.







RotorStep S Ladder shown fitted to a Cat 657 scraper

# HEDVELD

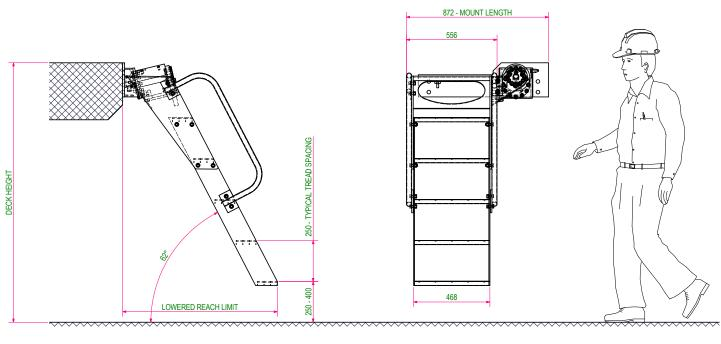
Manufacturers and Suppliers of:

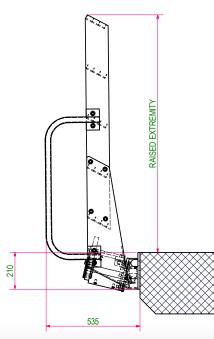
**Trilift** 

## Specifications

This Safe-Away® RotorStep L has been designed and manufactured to comply where practicably possible with the relevant sections of the following standards:-SAE J185 200305 ISO 2867:2011 ANSI Z535.4-2007 ANSI A14.2-2007 AS 3868-1991 AS1657-2013

SAE J185 200305 ANSI Z535.4-2007 ANSI A14.2-2007 ISO 2867:2011 AS 3868-1991 RotorStep L Range Dimensions Deck Height Maximum Lowered Reach Limit **Raised Extremity Mount Length** Steps 1490mm 34.3in 5 58.6in 32.2in 820mm 42.1in 1070mm 872mm 68.7in 1745mm 37.4in 950mm 53.3in 1355mm 34.3in 6 872mm 1985mm 78.1in 42.7in 64.7in 34.3in 7 1085mm 1645mm 872mm





MHG00204\_4 23082021

Through innovation we provide improved safety and efficiency

www.hedweld.com